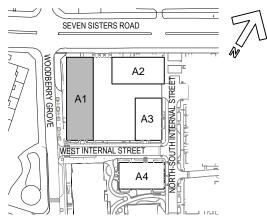
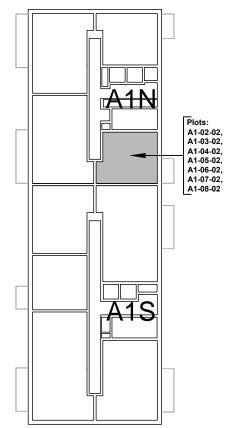
Location Plan Scale 1:2500

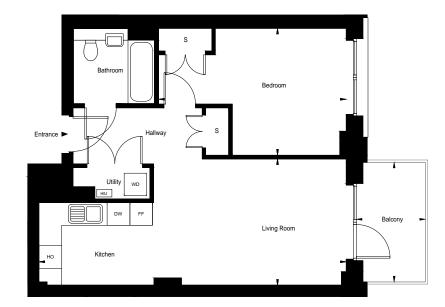


Block Plan

Scale 1:500



Floor Plan Scale 1:100



Plot number key:					
Ax	-	0x	-	0x	
↓ Block		↓ Floor		↓ Plot	

Flat type information					
Plot type:	E101 (balcony)				
Block location:	A1				
Floors:	2-8				
Plots:	A1-02-02, A1-03-02, A1-04-02,				
	A1-05-02, A1-06-02, A1-07-02,				
	A1-08-02				
Tenure:	Shared Ownership				
Size:	1b/2p				

Dimensions & areas

	Imperial	Metric
Living / Kitchen / Dining	26'-8" x 10'-11"	8.12m x 3.34m
Bedroom	16'-3" x 11'-0"	4.96m x 3.35m
Balcony Area	10'-4" x 6'-0" (60sqft)	3.16m x 1.82m (5.5sqm)
Unit Area (GIA)	545sqft	50.6sqm

 This scale is 10cm in length when printed at the size indicated in the title block

 0
 1
 2
 3
 4
 5
 10cm

NOTES

Copyright Rolfe Judd Ltd

- 1 The Contractor must check and confirm all dimensions
- 2 All discrepancies must be reported and resolved by the Architect before works commence
- 3 This drawing is not to be scaled
- 4 All work and materials to be in accordance with current applicable Statutory Legislation and to comply with all relevant Codes of Practice and British Standards

P02 Second Issue P01 Final Issue Rev 12/06/23 25/05/23 Date

ROLFE JUDD / ARCHITECTURE

OLD CHURCH COURT, CLAYLANDS ROAD, LONDON SW8 1NZ / T 020 7556 1500 / www.rolfe-judd.co.uk

Client Berkeley Homes NEL

Project Woodberry Down Phase 3

^{Drawing} WD Phase 3A, Marketing plan Plot type E101 (B)

RJ Ref	Scale (A3)	Status	Revision
6188	Varies	Information	P02

Drawing Number **E730A-RJA-E101-ZZ-DR-A-001-1202** G:6188IA_SeriesIA-GENAA-GEN-001/IE730A-RJA-E101-ZZ-DR-A-001-1202

Floor Plan Key

S WD

FF

ΗΟ

DW

HIU

= Storage = Washer / Dryer = Fridge Freezer = Hob & Oven = Dishwasher = Heat Interface Unit